
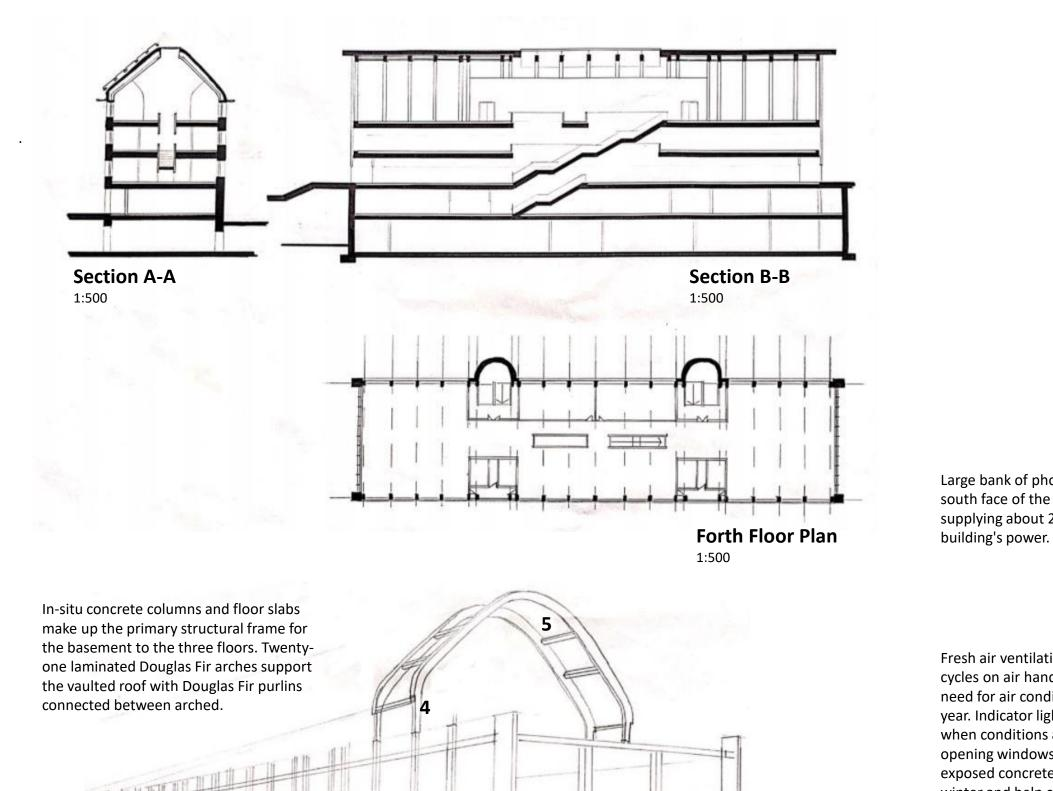
Introduction to Kroon Hall:

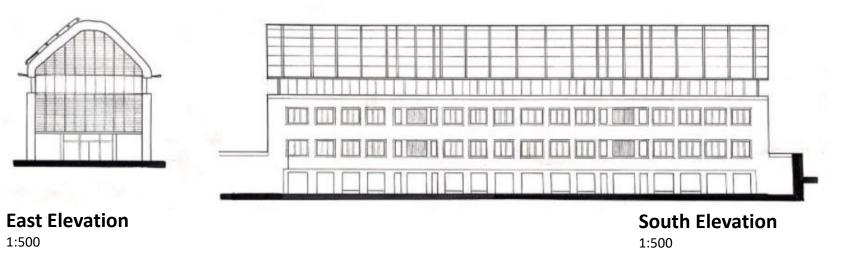
When the School of Forestry and Environmental Studies at Yale University decided to embark on gathering their dispersed faculty under a single roof the resulting building was always going to be a sustainable and eco-friendly one. Taking a brown field site which formally housed a gas-fired power plant Michael Hopkins Architects were engaged to create a healthy place to study and work. The 5,450m² facility was designed to consume half the energy of equivalent academic building and reduce greenhouse gas emissions by over 60%. Using a blend of well thought out design principles, environmental technology aids and sustainable materials the long and thin four storey structure is organised around a slot-like stairs that cut through a narrow sky lite central atrium connecting the East and West entrances elevations with timber-shaded curtain walling recessed between the North and South elevations of Briar Hill sandstones blocks to match surrounding Yale buildings. In-situ concrete columns and floor slabs make up the primary structural frame for the basement to the three floors. Twenty-one laminated Douglas Fir arches support the vaulted barn-like roof which is lined with Red Oak panelling sourced from a forest owned and managed by the school.

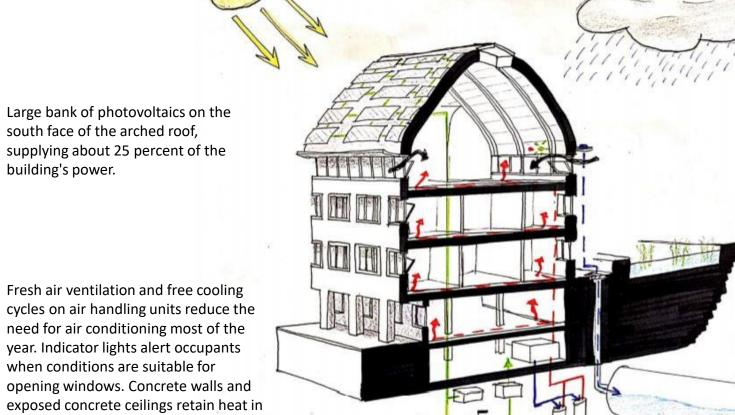






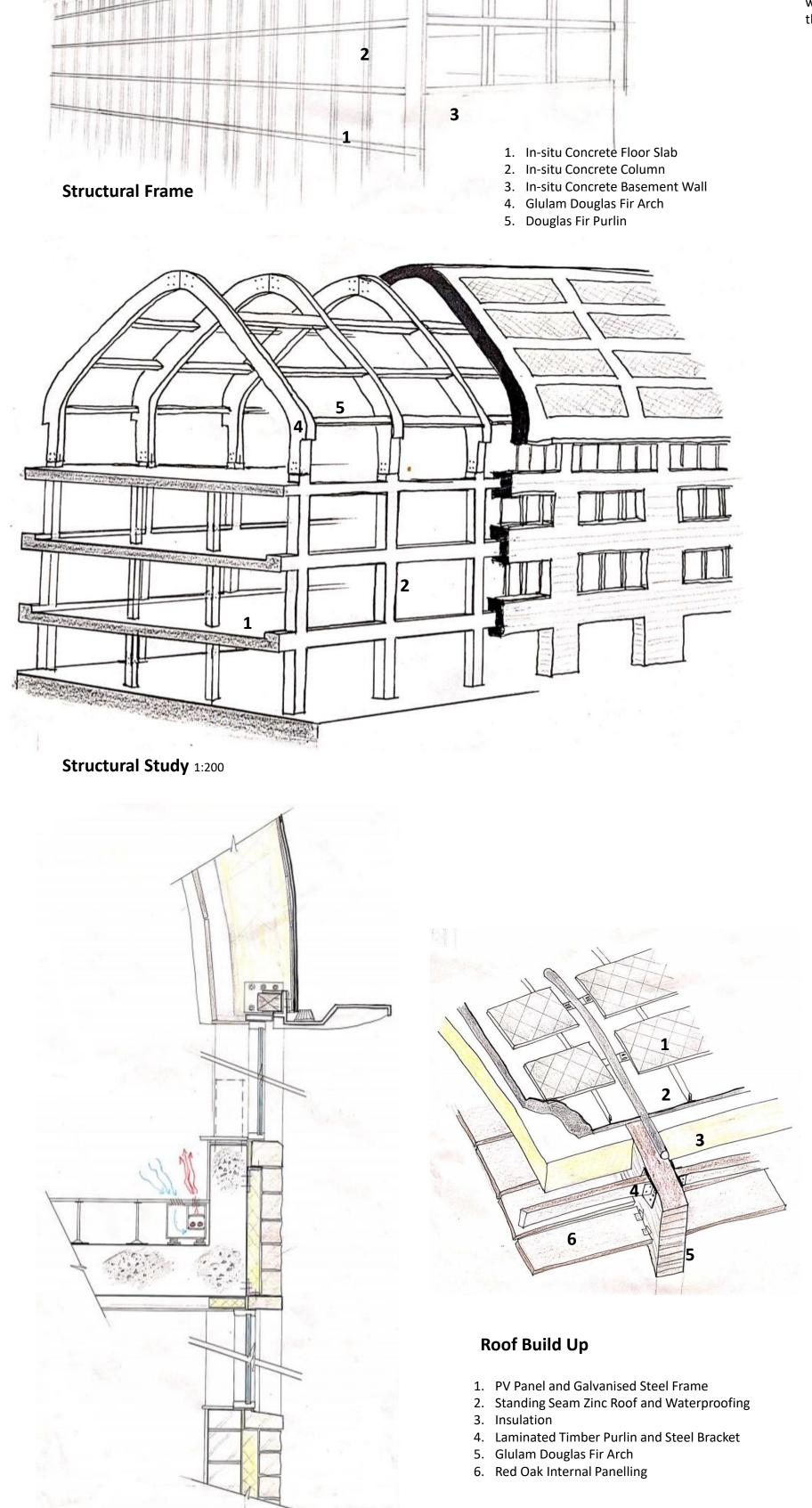


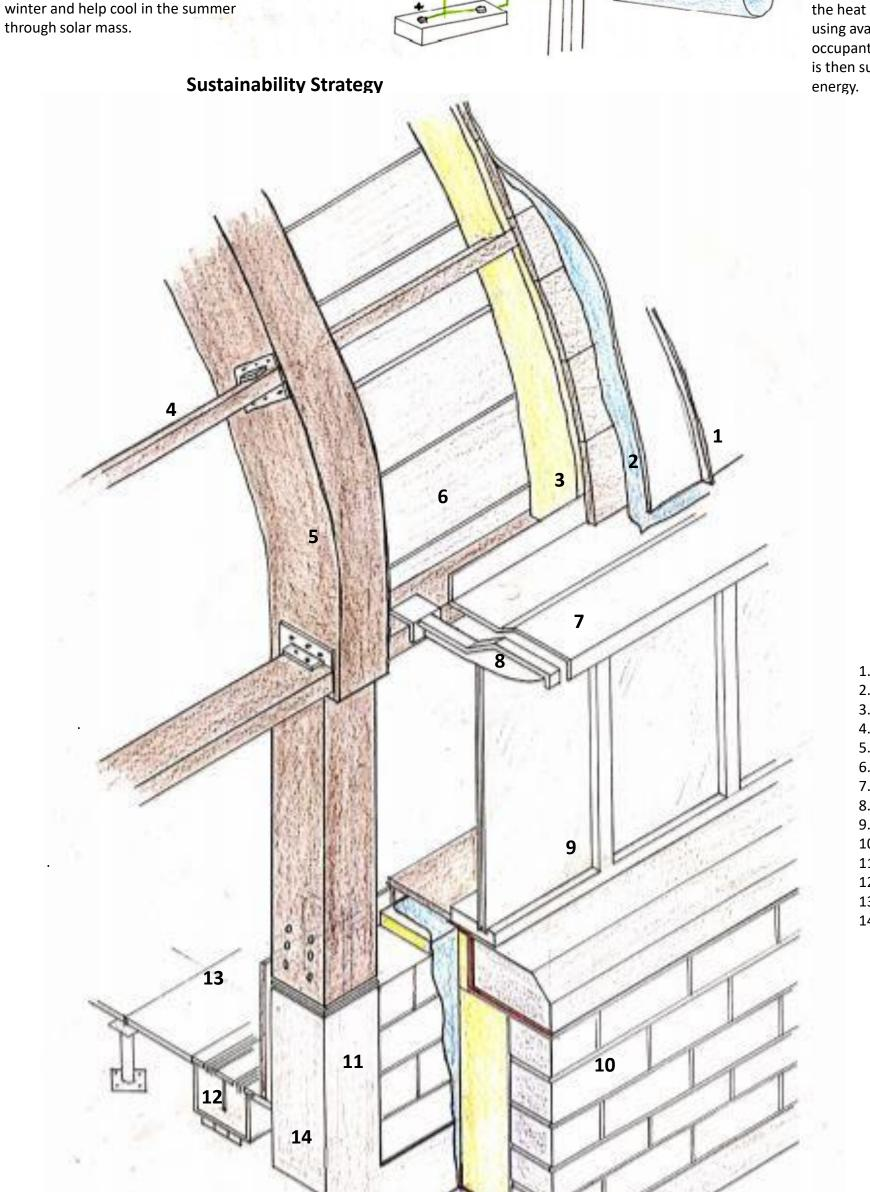




Surface water is collected from the roof and grounds, then filtered through native aquatic plants. Wastewater (greywater) is collected from sinks and showers, then combined with the stormwater and used for all non-potable needs such as toilet flushing and irrigation. Water demand is further reduced by the installation of low flow plumbing and irrigation fixtures.

Displacement ventilation and indirect cooling uses 75% less energy than a similar typical building. In the winter,



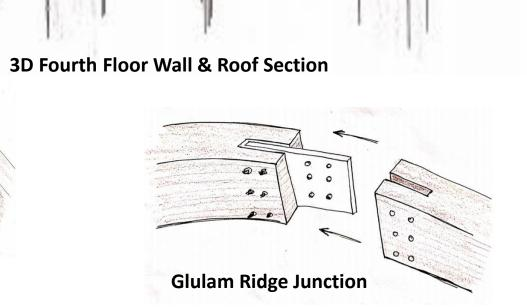


the heat recovery system warms the air using available energy from the occupants, lights and appliances which is then supplemented by geothermal

- 1. Standing Seam Zinc Roofing
- 2. Waterproofing Membrane
- 3. Insulation and OSB Layer
- 4. Laminated Timber Purlin 5. Glulam Douglas Fir Arch
- 6. Red Oak Internal Panelling
- 7. Rainwater Guttering System
- 8. Guttering Bracket
- 9. High Performance Glazing 10. Briar Hill Sandstone
- 11. In-situ Concrete Column
- 12. Trench Heating 13. Raise Floor
- 14. In-situ Concrete Floor

Purlin Connection

Wall Section 1:50

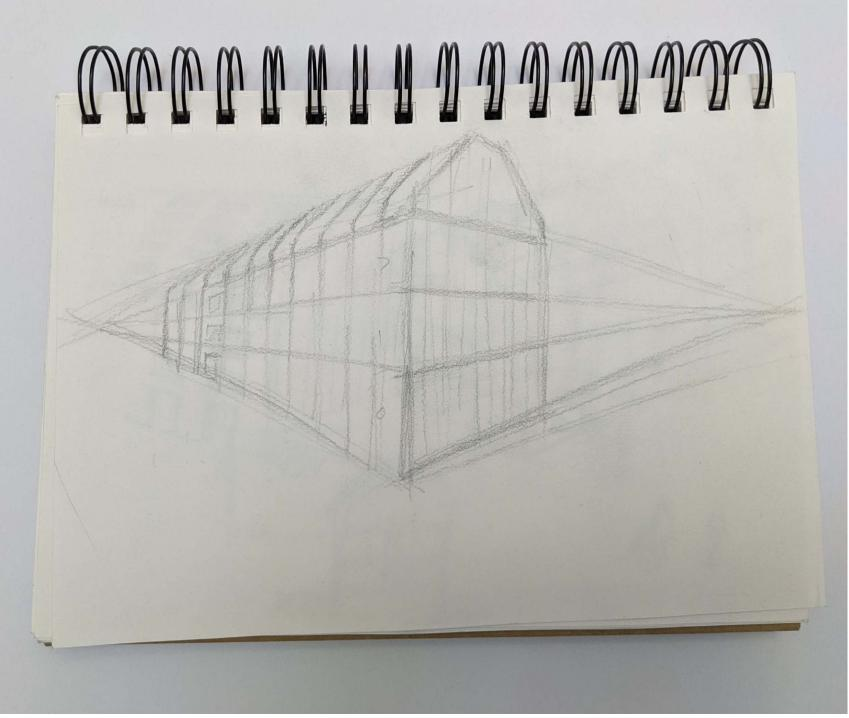


Arch Foot Connection

Sources and Useful Links: https://environment.yale.edu/kroon/design.php https://www.architectmagazine.com/project-gallery/kroon-hall https://www.hopkins.co.uk/projects/2/111/ https://centerbrook.com/project/yale university kroon hall school of forestry and environmental studies

EXPLORATION OF EXEMPLAR TIMBER BUILDING, Kroon Hall, Yale University by Michael Hopkins Architects Aidan McKenna, Year 3 Architectural Technology, Dublin School of Architecture, TU Dublin




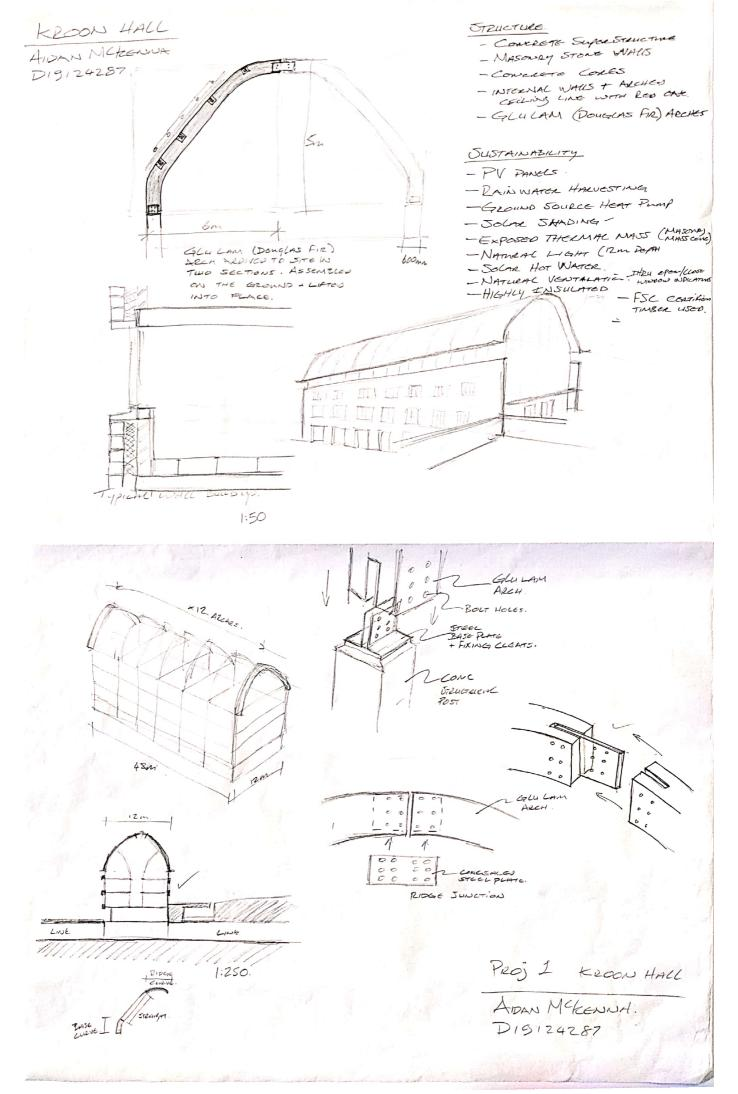


Scanned with CamScanner









Scanned with CamScanner

